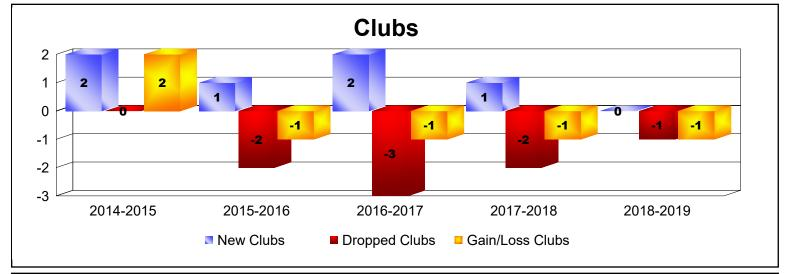
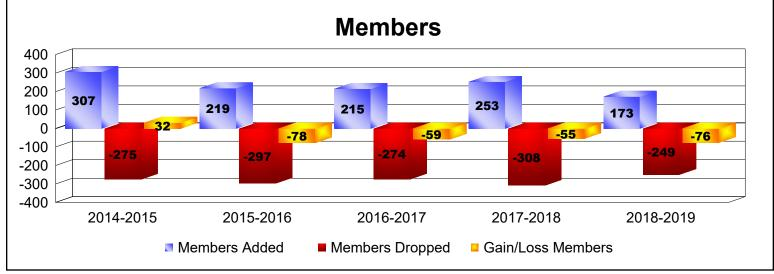
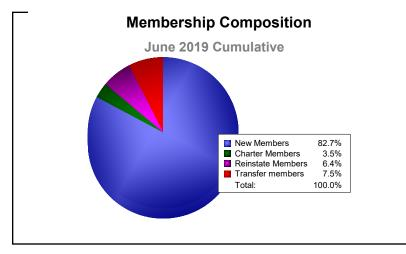
District C 2

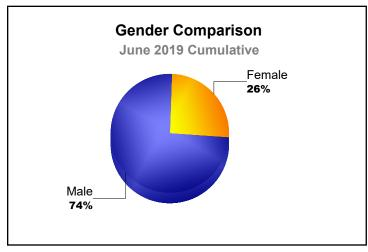
As of June 2019 Cumulative

Year	New Clubs	Dropped Clubs	Gain/ Loss Clubs	New Members	Charter Members	Reinstate Members	Transfer Members	Total Member Added	Total Members Dropped	Gain/ Loss Members
2014-2015	2	0	2	221	57	11	18	307	-275	32
2015-2016	1	-2	-1	174	18	5	22	219	-297	-78
2016-2017	2	-3	-1	150	48	5	12	215	-274	-59
2017-2018	1	-2	-1	194	36	6	17	253	-308	-55
2018-2019	0	-1	-1	143	6	11	13	173	-249	-76
Average	1	-2	0	176	33	8	16	233	-281	-47









MBR0065 Page 1 of 1 10/23/2019 1:29:21PM